

22-23 Climate Survey for Campus-based Staff

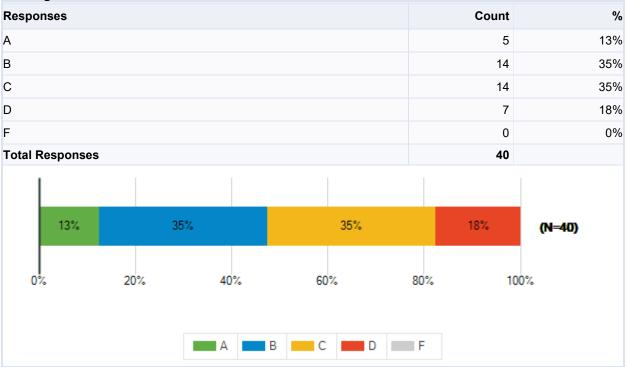
Survey Results

Meyer Elementary

Lamar Consolidated ISD February 1 - 22, 2023



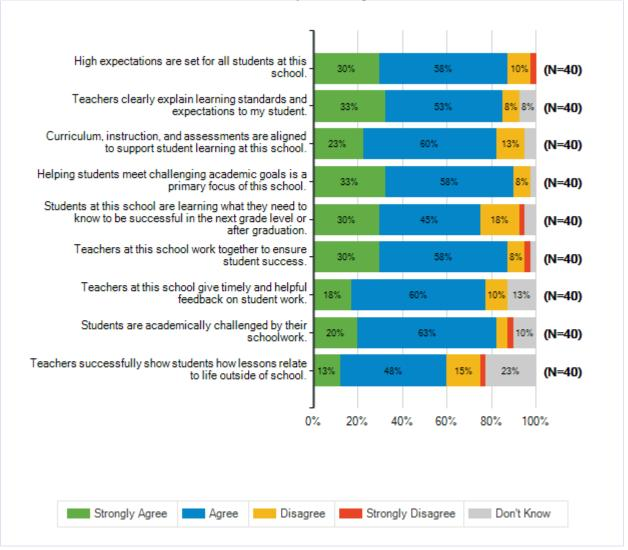
Students receive grades of A, B, C, D or F to report the quality of their work. What grade would you give the overall quality of the education at your school? On this scale, A represents outstanding, C is average and F is failing.



How strongly do you agree or disagree with each of the following statements?

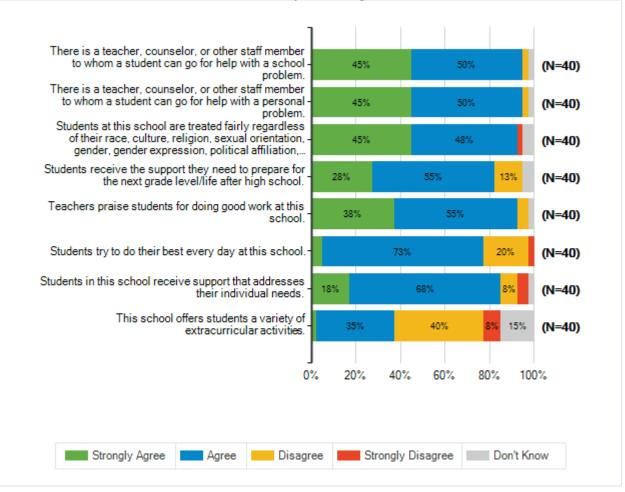
Below are statements about the quality of education your students receive at this school. As you respond, please think about your experiences this school year.

		Strongly Agree	Agree	Disagree	Strongly Disagree	Don't Know	Total Responses
	High expectations are set for	12	23	4	1	0	
(a)	High expectations are set for all students at this school.	30%	58%	10%	3%	0%	40
	Teachers clearly explain	13	21	3	0	3	
(b)	learning standards and expectations to my student.	33%	53%	8%	0%	8%	40
	Curriculum, instruction, and assessments are aligned to	9	24	5	0	2	
(c)	support student learning at this school.	23%	60%	13%	0%	5%	40
	Helping students meet	13	23	3	0	1	
(d)	challenging academic goals is a primary focus of this school.	33%	58%	8%	0%	3%	40
	Students at this school are learning what they need to	12	18	7	1	2	
(e)	know to be successful in the next grade level or after graduation.	30%	45%	18%	3%	5%	40
	Teachers at this school work	12	23	3	1	1	
(f)	together to ensure student success.	30%	58%	8%	3%	3%	40
	Teachers at this school give	7	24	4	0	5	
(g)	timely and helpful feedback on student work.	18%	60%	10%	0%	13%	40
	Students are academically	8	25	2	1	4	
(h)	challenged by their schoolwork.	20%	63%	5%	3%	10%	40
	Teachers successfully show	5	19	6	1	9	
(i)	students how lessons relate to life outside of school.	13%	48%	15%	3%	23%	40

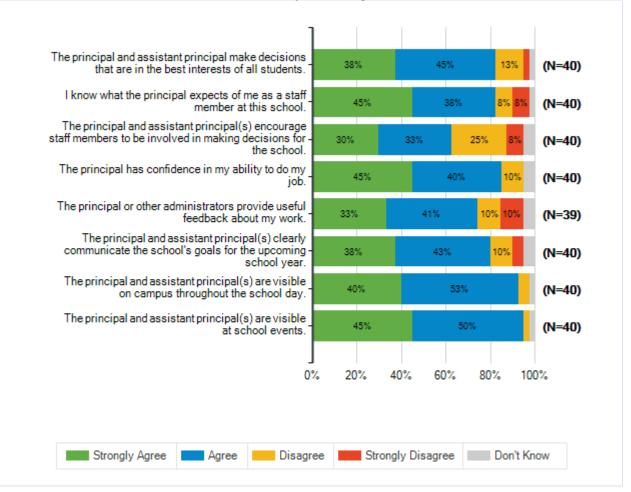


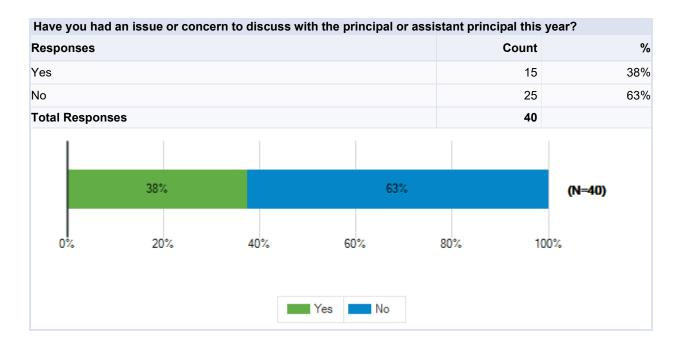
How strongly do you agree or disagree with each of the following statements?

		Strongly Agree	Agree	Disagree	Strongly Disagree	Don't Know	Total Responses
	There is a teacher, counselor, or other staff member to	18	20	1	0	1	
a)	whom a student can go for help with a school problem.	45%	50%	3%	0%	3%	40
	There is a teacher, counselor, or other staff member to	18	20	1	0	1	
b)	whom a student can go for help with a personal problem.	45%	50%	3%	0%	3%	40
	Students at this school are treated fairly regardless of their race, culture, religion,	18	19	0	1	2	
c)	sexual orientation, gender, gender expression, political affiliation, physical appearance or ability.	45%	48%	0%	3%	5%	40
	Students receive the support they need to prepare for the	11	22	5	0	2	
d)	next grade level/life after high school.	28%	55%	13%	0%	5%	40
	Teachers praise students for	15	22	2	0	1	
e)	doing good work at this school.	38%	55%	5%	0%	3%	40
	Studente try te de their heet	2	29	8	1	0	
f)	Students try to do their best every day at this school.	5%	73%	20%	3%	0%	40
	Students in this school	7	27	3	2	1	
g)	receive support that addresses their individual needs.	18%	68%	8%	5%	3%	40
	This school offers students a	1	14	16	3	6	
h)	variety of extracurricular activities.	3%	35%	40%	8%	15%	40



-		Strongly	Agree	Disagree	Strongly	Don't Know	Total
	The principal and assistant	Agree 15	18	5	Disagree	1	Responses
-)	principal make decisions that	15	10	5	1	1	40
a)	are in the best interests of all students.	38%	45%	13%	3%	3%	40
	I know what the principal	18	15	3	3	1	
b)	expects of me as a staff member at this school.	45%	38%	8%	8%	3%	40
	The principal and assistant principal(s) encourage staff	12	13	10	3	2	
(c)	members to be involved in making decisions for the school.	30%	33%	25%	8%	5%	40
	The principal has confidence	18	16	4	0	2	
d)	The principal has confidence n my ability to do my job.	45%	40%	10%	0%	5%	40
	The principal or other	13	16	4	4	2	
e)	administrators provide useful feedback about my work.	33%	41%	10%	10%	5%	39
	The principal and assistant principal(s) clearly	15	17	4	2	2	
(f)	communicate the school's goals for the upcoming school year.	38%	43%	10%	5%	5%	40
	The principal and assistant	16	21	2	0	1	
g)	principal(s) are visible on campus throughout the school day.	40%	53%	5%	0%	3%	40
	The principal and assistant	18	20	1	0	1	
h)	principal(s) are visible at school events.	45%	50%	3%	0%	3%	40



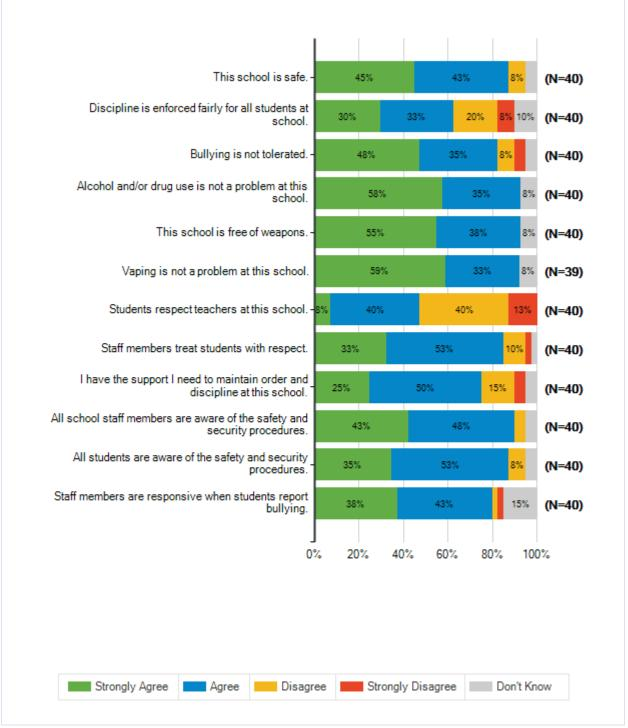


	ıbsp nen you have had an issue o	r concern to	o discuss wit	h a school ac	lministrator		
		Strongly Agree	Agree	Disagree	Strongly Disagree	Don't Know	Total Responses
	ha ar cha waa ayailahla ta	6	9	0	0	0	
(a)	he or she was available to talk to you.	40%	60%	0%	0%	0%	15
	he or she was courteous	8	5	2	0	0	
(b)	and listened to your concerns.	53%	33%	13%	0%	0%	15
	he or she responded to	8	4	2	1	0	
(c)	your concerns in a professional manner.	53%	27%	13%	7%	0%	15
	he or the reached your	5	5	2	2	1	
(d)	he or she resolved your concerns.	33%	33%	13%	13%	7%	15
	ne or she we		taik to you.	1070		~ (N-15)
	he or she wa	as available to	otalk to you	40%	60'	% (N=15)
	he or she was court	teous and liste	ened to your	53%	33	% 13% (N=15)
	he or she respon	ded to your co professio	oncerns in a mal manner.	53%	27%	13% 7% (N=15)
	he or sh	e resolved you	ur concerns	33%	33% 1	13% 13% 7% (N=15)
] 0%	20%	40% 60%	80% 100%	
	Strongly Agree	Agree	Disagre		gly Disagree	Don't Knov	

		Strongly Agree	Agree	Disagree	Strongly Disagree	Don't Know	Total Response
	I regularly communicate with	9	25	1	0	5	
a)	parents about their child's academic achievements.	23%	63%	3%	0%	13%	40
	Parents support me when	5	24	4	0	7	
c)	addressing an academic problem with their child.	13%	60%	10%	0%	18%	40
	Parents support me when	1	23	9	1	6	
2)	addressing a behavior problem with their child.	3%	58%	23%	3%	15%	40
	Parent input about student	6	28	2	0	4	
(t	learning needs is respected and valued at this school.	15%	70%	5%	0%	10%	40
	Parent input is used to	4	20	5	2	9	
e)	improve instruction at this school.	10%	50%	13%	5%	23%	40
	l regularly communicat child's	te with parent academic ac	s about their _ hievements.	23%	63%	13% ((N=40)
P	arents support me when address	ing an acade wit	mic problem h their child.	13%	60%	10% 18% ((N=40)
	Parents support me when addre	ssing a behav wit	vior problem h their child.	58%	2	13% 15% ((N=40)
	Parent input about student lea	arning needs i and valued at		15%	70%	10% ((N=40)
	Parent input is used to i	mprove instru	uction at this school.	10% 50	131	23% ((N=40)
			03	% 20%	40% 60%	80% 100%	

How strongly do you agree or disagree with each of the following statements? Below are statements related to safety and behavior. As you respond, please think about your experiences this school year.

this	s school year.						
		Strongly Agree	Agree	Disagree	Strongly Disagree	Don't Know	Total Responses
		18	17	3	0	2	
(a)	This school is safe.	45%	43%	8%	0%	5%	40
	Discipline is enforced fairly for	12	13	8	3	4	
(b)	all students at school.	30%	33%	20%	8%	10%	40
		19	14	3	2	2	
(c)	Bullying is not tolerated.	48%	35%	8%	5%	5%	40
	Alcohol and/or drug use is not	23	14	0	0	3	
(d)	Alcohol and/or drug use is not a problem at this school.	58%	35%	0%	0%	8%	40
	This school is free of	22	15	0	0	3	
(e)	weapons.	55%	38%	0%	0%	8%	40
	Vaping is not a problem at	23	13	0	0	3	
(f)	this school.	59%	33%	0%	0%	8%	39
	Students respect teachers at	3	16	16	5	0	
(g)	Students respect teachers at this school.	8%	40%	40%	13%	0%	40
	Staff members treat students	13	21	4	1	1	
(h)	with respect.	33%	53%	10%	3%	3%	40
	I have the support I need to	10	20	6	2	2	
(i)	maintain order and discipline at this school.	25%	50%	15%	5%	5%	40
	All school staff members are	17	19	2	0	2	
(j)	aware of the safety and security procedures.	43%	48%	5%	0%	5%	40
	All students are aware of the	14	21	3	0	2	
(k)	safety and security procedures.	35%	53%	8%	0%	5%	40
	Staff members are	15	17	1	1	6	
(I)	responsive when students report bullying.	38%	43%	3%	3%	15%	40



		Strongly Agree	Agree	Disagree	Strongly Disagree	Don't Know	Total Responses
	My instructional materials are	10	21	2	1	6	
a)	My instructional materials are in good condition.	25%	53%	5%	3%	15%	40
	I have the materials I need — such as textbooks, computers		15	5	3	6	10
)	and visual aids — to effectively teach my classes.	28%	38%	13%	8%	15%	40
		6	11	15	8	0	
c)	My school is kept clean.	15%	28%	38%	20%	0%	40
	This school is well- maintained, with working air	7	20	7	5	1	
d)	conditioning and heat, adequate lighting, and well- kept grounds.	18%	50%	18%	13%	3%	40
	My instructional materi	_		25%	53%	15% (N=40)
	I have the materials I n computers and visual aids			28%	38% 13	3% 8% 15% (N=40)
			classes.				
		My school is	kept clean	15% 28%	38%	20% (N=40)
	This school is well-ma conditioning and he			18%	50%	18% 13% (N=40)
			Γ				
			0%	20% 4	40% 60%	80% 100%	

		Strongly Agree	Agree	Disagree	Strongly Disagree	Don't Know	Total Responses
	Collaboration is encouraged	17	20	1	1	1	-
a)	among teachers and staff at this school.	43%	50%	3%	3%	3%	40
	I feel respected and	16	17	5	1	1	
b)	supported by the principal and other administrators at this school.	40%	43%	13%	3%	3%	40
	I feel respected and	18	17	3	2	0	
(c)	supported by other teachers at this school.	45%	43%	8%	5%	0%	40
		15	15	5	4	1	
d)	I enjoy working at this school.	38%	38%	13%	10%	3%	40
		at	this school.	-10/0	30%	((N=4U)
	Collaboration is encouraged	among teache at	ers and staff this school.	43%	50%		N=40)
	I feel respected and suppo other adm	orted by the p ninistrators at	rincipal and this school.	40%	43%	13% (N=40)
	I feel respected and suppo	orted by other	teachers at this school.	45%	43%	8% (N=40)
	l enj	oy working at	this school	38%	38%	13% 10% (N=40)
			- T				
			0%	20% 4	40% 60%	80% 100%	

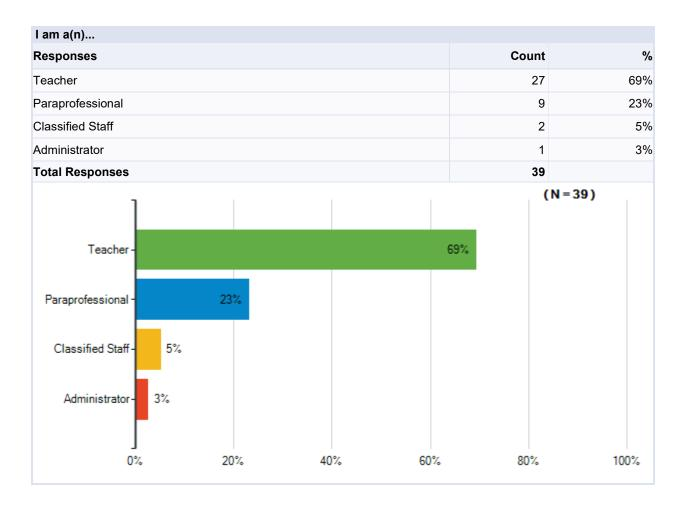
Но	ow strongly do you agree or d	lisagree witl	h each of the	ofollowing sta	atements?		
	low are additional statement s school year.	s about staf	f support. A	s you respond	d, please thinl	k about your e	experiences
		Strongly Agree	Agree	Disagree	Strongly Disagree	Don't Know	Total Responses
	There is someone I can go to in my department/school to	15	21	2	1	1	
(a)	help me with a school problem.	38%	53%	5%	3%	3%	40
	There is someone I can go to	11	19	5	2	3	
(b)	in my school/district to help me with a personal problem.	28%	48%	13%	5%	8%	40
	My principal/direct supervisor	13	18	6	2	1	
(c)	interacts with me on a regular basis.	33%	45%	15%	5%	3%	40
		15	19	5	0	1	
(d)	My principal/direct supervisor is available when needed.	38%	48%	13%	0%	3%	40
		16	21	2	0	1	
(e)	I ask for help when I need it.	40%	53%	5%	0%	3%	40
	There is someone I can go to to help n	in my departr ne with a scho	ment/school ool problem.	38%	53%		N=40)
	There is someone I can go		ol/district to	28%	48%		N=40)
	My principal/direct supervis		vith me on a gular basis.	33%	45%	15% (N=40)
	My principal/direct sup	ervisor is ava	ilable when needed.	38%	48%	13% (N=40)
	l as	sk for help wh	en Ineedit	40%	53%		N=40)
				20%	0% 00%	00% 100%	
			0%	20% 4	40% 60%	80% 100%	•
	Strongly Agree	Agree	Disagre	c Ctropy	ly Disagree	Don't Knov	

How strongly do you agree or disagree with each of the following statements?

Below are additional statements about the professional development you have received throughout your time with Lamar CISD. Strongly Strongly Total Agree Disagree Don't Know Disagree Agree Responses 13 20 5 0 2 LCISD offers quality (a) professional development 40 33% 50% 13% 0% 5% opportunities. I have been provided with professional development 13 19 5 1 2 (b) opportunities and/or training to meet the current 40 48% 13% 3% 33% 5% requirements and expectations of my job. 0 18 17 4 1 I feel prepared to meet the (c) 40 needs of my students. 45% 10% 0% 43% 3% 2 9 22 6 1 I am provided resources to (d) meet the needs of my 40 23% 55% 3% 5% 15% students. LCISD offers quality professional development 33% 50% 13% (N=40) opportunities. I have been provided with professional development opportunities and/or training to meet the current -33% 48% (N=40) 13% requirements and expectations of my job. I feel prepared to meet the needs of my students. -45% 43% 10% (N=40) I am provided resources to meet the needs of my 23% 55% 15% (N=40)students. 0% 20% 40% 60% 80% 100% Strongly Agree Disagree Strongly Disagree Don't Know Agree

		Strongly Agree	Agree	Disagree	Strongly Disagree	Don't Know	Total Responses
	All students have equitable	13	17	4	2	4	
a)	access and opportunity to succeed.	33%	43%	10%	5%	10%	40
	The district distributes	7	11	8	5	9	
b)	resources equitably to all schools in the district.	18%	28%	20%	13%	23%	40
	The district equitably	12	17	4	3	4	
c)	represents students and families of diverse backgrounds.	30%	43%	10%	8%	10%	40
	The district treats students	10	15	5	3	7	
d)	equitably.	25%	38%	13%	8%	18%	40
	Curriculum materials are	8	21	2	1	8	
e)	culturally diverse.	20%	53%	5%	3%	20%	40
	All students have equitable The district distribute The district equitab familie	s resources ec schools ir	succeed. quitably to all n the district.	33% 18% 28% 30%	43% 20% 1: 43%	3% 23% (N=40) N=40) N=40)
	The distric	t treats studen:	its equitably	25%	38% 13'	<mark>% 8%</mark> 18% (N=40)
	Curriculum mate	rials are cultu	rally diverse	20%	53%	20% (N=40)
			I				

		Strongly Agree	Agree	Disagree	Strongly Disagree	Don't Know	Total Responses
	School leaders and staff at	24	14	0	0	2	
(a)	my student's school are welcoming to families of all cultures.	60%	35%	0%	0%	5%	40
	School leaders and staff at my student's school are	24	14	0	0	2	
(b)	welcoming to families of all economic backgrounds.	60%	35%	0%	0%	5%	40
	School leaders and staff at	24	14	0	0	2	
(c)	my student's school are welcoming to families of all races/ethnicities.	60%	35%	0%	0%	5%	40
	School leaders and staff at	24	14	0	0	2	
(d)	my student's school are welcoming to families of all religions.	60%	35%	0%	0%	5%	40
	School leaders and staff at my student's school are	22	15	1	0	2	
e)	welcoming to families who speak languages other than English.	55%	38%	3%	0%	5%	40
	School leaders and staff welcoming	at my student's to families of	s school are _ all cultures.	60%		35%	(N=40)
	School leaders and staff welcoming to families of a	at my student's	s school are	60%		_	(N=40)
	welcoming to lumines of a	in economic bi	longrounds.				
	School leaders and staff welcoming to famil	at my student's ies of all races	s school are /ethnicities.	60%		35%	(N=40)
	School leaders and staff welcoming	at my student's to families of a	s school are all religions.	60%		35%	(N=40)
	School leaders and staff welcoming to families who sp			55%		38%	(N=40)
]	20%	40% 00%	0.0% 10.0%	
			0%	20%	40% 60%	80% 100%	•

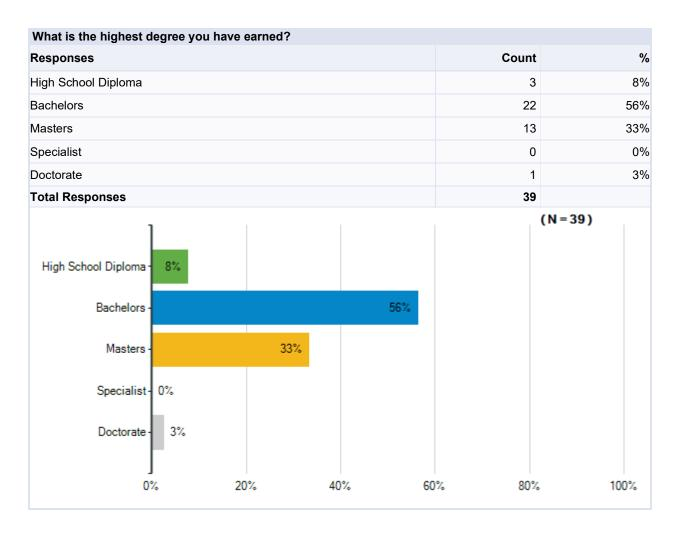


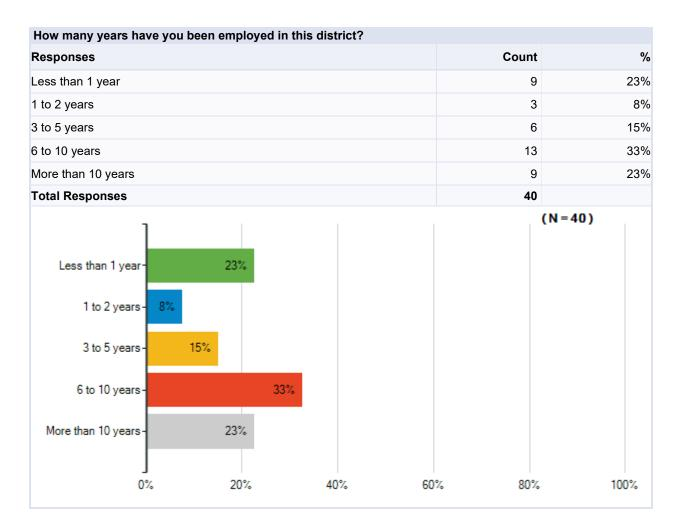
Responses				Count	%
Pre-Kindergarten				3	13%
Kindergarten				4	17%
Grade 1				4	17%
Grade 2				4	17%
Grade 3				8	33%
Grade 4				5	21%
Grade 5				7	29%
Grade 6				0	0%
Grade 7				0	0%
Grade 8				0	0%
Grade 9				0	0%
Grade 10				0	0%
Grade 11				0	0%
Grade 12				0	0%
Total Unique Responses				24	
Total Responses				35	
Pre-Kindergarten - Kindergarten - Grade 1 - Grade 2 - Grade 3 - Grade 4 - Grade 5 - Grade 6 - 0% Grade 7 - 0% Grade 8 - 0% Grade 9 - 0% Grade 10 - 0% Grade 11 - 0%	* 17% 17% 17% 33% 21% 29%	5		(N = 24	* /
Grade 12 - 0%	20%	40%	60%	80%	100%

Note: Multiple answers per participant possible. Percentages added may exceed 100 since a participant may select more than one answer for this question.

Responses					Count	%
Language Arts					13	54%
Mathematics					11	46%
Science					9	38%
Social Studies					13	54%
Foreign Languages					0	0%
Art, Music, Other Performing Arts					0	0%
Special Education					3	13%
English Language Learners					5	21%
Physical Education					1	4%
Career/Vocational					0	0%
Not Applicable					0	0%
Other (Please specify)					2	8%
Total Unique Responses					24	
Total Responses					57	
Language Arts - Mathematics - Science - Social Studies - Foreign Languages - Art, Music, Other Performing Arts - Special Education - English Language Learners - Physical Education - Career/Vocational - Not Applicable -	0% 0% 13% 4% 0% 0%	21%	543 46% 38% 541		(N=24	
Other (Please specify) - 0		20%	40%	60%	80%	100%

Note: Multiple answers per participant possible. Percentages added may exceed 100 since a participant may select more than one answer for this question.





Which of the following best descr	ibes your race/ethn	icity?			
Responses			0	Count	9
Asian				1	3%
Native Hawaiian or Pacific Islander		0	0%		
Black or African American		10	27%		
Multi-Racial		2	5%		
Hispanic or Latino		7	19%		
White				17	46%
American Indian and Alaska Native		0	0%		
Total Responses				37	
Asian - Native Hawaiian or Pacific Islander - Black or African American - Multi-Racial - Hispanic or Latino - White - American Indian and Alaska Native -	27% 5% 19%	46%			
د 0:	% 20%	40%	60%	80%	100%